1.2.13. Primary education repetition rates by province, sex, education authority and year level - 2018, 2019, 2020

An increasing trend is recorded in the primary education repetition rates from 2018 to 2020 in each year level and gender (chart – 1.2.13.a).

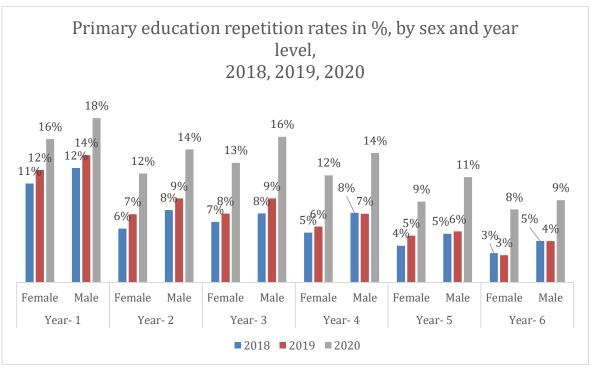


Chart 1.2.13 a

The increasing trend in the primary repetition rates within each year level for both sex is observed at province level with few exceptions (i.e.females in Torba in year level 1, females in Penama in year level 5, see chart - 1.2.13.b and c).

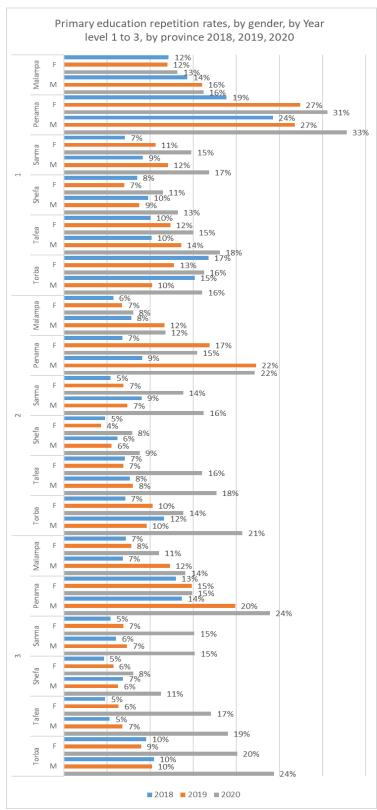


Chart 1.2.13.b

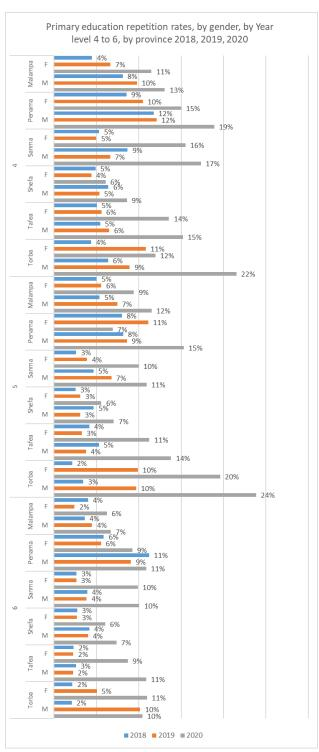


Chart 1.2.13.c

The increasing trend in the primary education repetition rates is observed at province level with two main education authorities as Government of Vanuatu and Government assisted Churches with few exceptions for each year level in certain provinces. It can be observed that the rates within schools Government of Vanuatu is lower than those governed by Government assisted Churches with few exceptions (Charts - 1.2.13d to 1.2.13.h)

The increasing trend in the primary repetition rates observed within year level 1 is observed in all provinces within both of the education authorities and sex except schools governed by the Government of Vanuatu in Malampa. The repetition rates within schools governed by the Government of Vanuatu are recorded comparably lower in all provinces except Shefa.

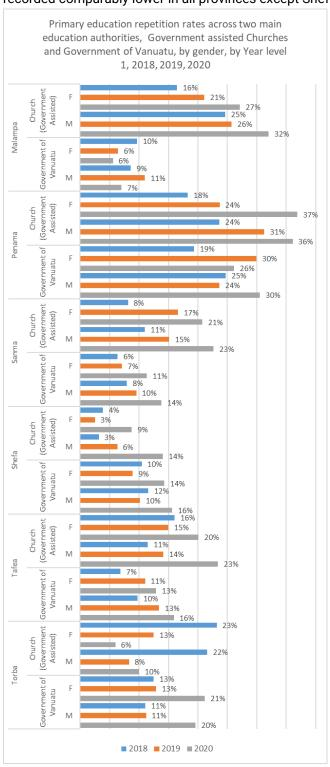
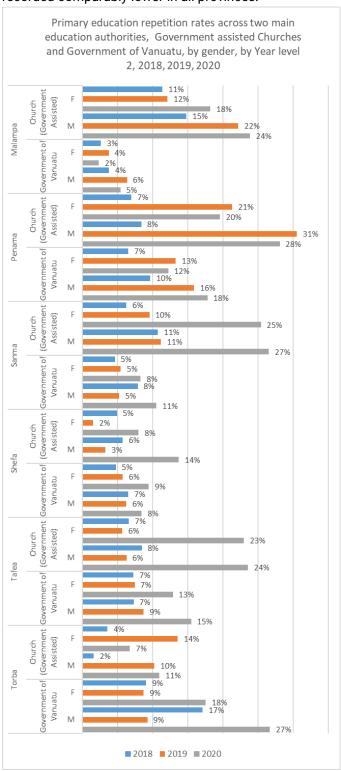
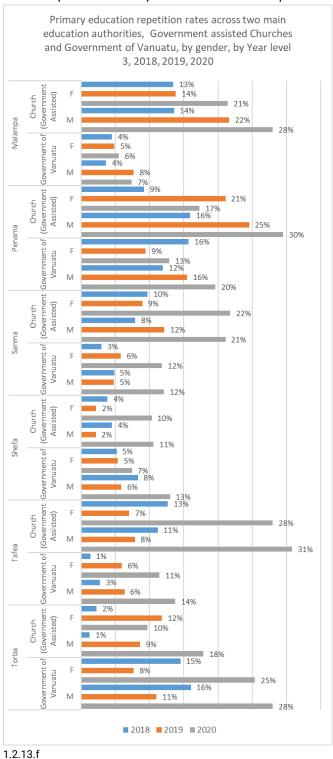


Chart 1.2.13.d

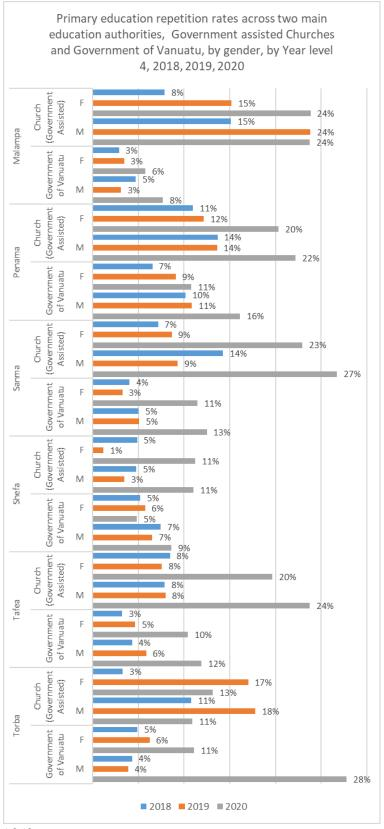
The increasing trend in the primary repetition rates observed within year level 2 is observed in all provinces within both education authorities and sex except schools governed by the Government of Vanuatu in Malampa. The repetition rates within schools governed by the Government of Vanuatu are recorded comparably lower in all provinces.



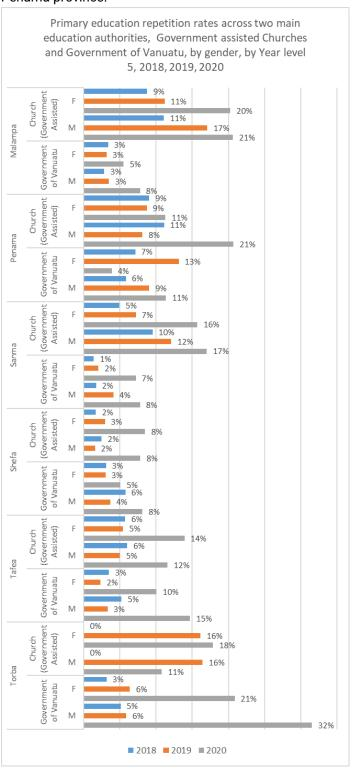
The primary repetition rate within year level 3 has an increasing trend for both education authorities and sex in all provinces except females in Penama province.



The primary repetition rate within year level 4 has an increasing trend for both education authorities and sex in all provinces except females enrolled in schools governed by the Government of Vanuatu in Shefa province.



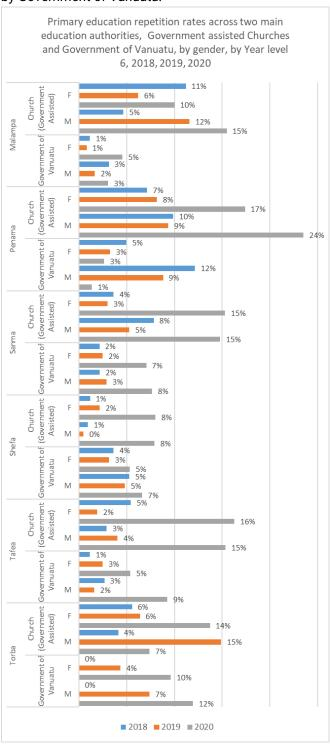
The primary repetition rate within year level 5 has an increasing trend for both education authorities and sex in all provinces except females enrolled in schools governed by the Government of Vanuatu in Penama province.



1.2.13.h

The primary repetition rate within year level 6 has an increasing trend for both education authorities and sex in all provinces except females enrolled in schools governed by the Government assisted Churches

and males with Government of Vanuatu in Malampa province, and females enrolled in schools governed by Government of Vanuatu.



1.2.13.i

The trends in private schools and those governed by Churches that are not assisted by the government have more variation and changing trends due to the low number of enrolled children (table -1.2.13a)

	Prim	ary educatio	n repe	etition rate	s with educ	ation author	ities as not	Governme	nt assisted Cl	nurches an	d Private		
					2018	2019					2020		
Year levels	Province	Education Authority	Sex	# of enrolled	# of repeated	repetition rate	# of enrolled	# of repeated	repetition rate	# of enrolled	# of repeated	repetition rate	
	Malampa	Church -	F	-	-	-	1	0	0%	-	-	-	
		not Gov. assisted	М	-	-	-	5	0	0%	-	-	-	
	Sanma	Church -	F	5	1	20%	7	5	71%	9	4	44%	
		not Gov. assisted	М	15	3	20%	25	9	36%	17	4	24%	
		Private	F	-	-	-	-	-	-	18	1	6%	
1			М	-	-	-	-	-	-	12	0	0%	
		Church -	F	15	0	0%	10	0	0%	16	0	0%	
	Shefa	not Gov. assisted	М	10	0	0%	10	1	10%	19	0	0%	
		Private	F	96	5	5%	101	7	7%	191	5	3%	
			М	95	14	15%	125	5	4%	249	9	4%	
	Tafea	Private	F	5	1	20%	-	-	-	8	0	0%	
			М	13	0	0%	-	-	-	12	0	0%	
	Malampa	Church -	F	-	-	-	5	0	0%	1	0	0%	
		not Gov. assisted	М	-	-	-	7	0	0%	5	0	0%	
	Sanma	Church -	F	7	2	29%	7	0	0%	7	3	43%	
2		not Gov. assisted	М	12	2	17%	3	0	0%	19	1	5%	
		Private	F	-	-	ı	-	-	-	20	0	0%	
		Filvate	М	-	-	-	-	-	-	9	0	0%	
	Shefa	Church -	F	13	0	0%	24	1	4%	16	0	0%	
		not Gov. assisted	М	6	0	0%	22	2	9%	17	0	0%	
		Private	F	79	4	5%	108	1	1%	209	5	2%	
			М	98	4	4%	92	5	5%	248	8	3%	
	Tafea	Private	F	5	0	0%	-	-	-	8	0	0%	

			М	7	0	0%	-	-	-	11	0	0%
	Malampa	Church -	F	-	-	-	6	0	0%	5	0	0%
		not Gov. assisted	М	-	-	-	6	0	0%	7	0	0%
	Sanma	Church -	F	4	1	25%	5	0	0%	12	2	17%
		not Gov. assisted	М	2	0	0%	9	0	0%	6	0	0%
		Private	F			-	-	-	-	8	0	0%
3			М	-	-	-	-	-	-	14	1	7%
	Shefa	Church -	F	12	0	0%	21	0	0%	19	0	0%
		not Gov. assisted	М	7	0	0%	17	1	6%	19	0	0%
		Private	F	55	1	2%	132	23	17%	249	19	8%
			М	70	0	0%	137	26	19%	218	12	6%
	Tafea	Private	F	5	0	0%	-	-	-	-	-	-
			М	5	0	0%	-	-	-	-	-	-
	Malampa	Church -	F	-	-	-	4	0	0%	6	0	0%
		not Gov. assisted	М	-	-	-	3	0	0%	6	0	0%
	Sanma	Church -	F	-	-	-	5	0	0%	6	0	0%
		not Gov. assisted	М	1	0	0%	7	0	0%	10	3	30%
		Private	F	-	-	-	-	-	-	4	0	0%
4			М	-	-	-	-	-	-	7	0	0%
	Shefa	Church -	F	8	0	0%	16	1	6%	19	0	0%
		not Gov. Shefa assisted	М	10	0	0%	14	0	0%	15	0	0%
		Private	F	59	1	2%	103	2	2%	165	5	3%
			М	67	1	1%	122	3	2%	188	9	5%
	Tafea	a Private	F	16	1	6%	-	-	-	-	-	-
			М	18	1	6%	-	-	-	-	-	-
5	Malampa		F	-	-	-	2	0	0%	4	0	0%

		Church - not Gov. assisted	М	-	-	-	6	0	0%	3	0	0%
	Sanma	Church -	F	5	0	0%	4	0	0%	7	2	29%
		not Gov. assisted	М	1	0	0%	5	0	0%	8	0	0%
		Private	F	-	-	-	-	-	-	1	0	0%
			М	-	-	-	-	-	-	1	0	0%
	Shefa	Church -	F	7	0	0%	10	0	0%	12	0	0%
		not Gov. assisted	М	8	0	0%	13	0	0%	14	0	0%
		Private	F	60	0	0%	85	4	5%	161	6	4%
			М	58	0	0%	106	3	3%	164	2	1%
	Tafea	Driveto	F	20	1	5%	12	0	0%	-	-	-
	Talea	Private	М	21	0	0%	13	0	0%	-	-	-
	Malampa	Church -	F	-	1	-	5	0	0%	2	0	0%
		not Gov. assisted	М	-	-	-	6	0	0%	6	1	17%
	Sanma	Church -	F	-	-	-	4	0	0%	8	0	0%
		not Gov. assisted	М	4	0	0%	5	1	20%	8	1	13%
		Private	F	-	-	-	-	-	-	3	0	0%
6			М	1	0	0%	-	-	-	1	0	0%
	Shefa	Church -	F	7	0	0%	7	0	0%	12	0	0%
		not Gov. assisted	М	9	0	0%	12	0	0%	13	0	0%
		Private	F	55	0	0%	97	1	1%	119	8	7%
			М	48	1	2%	96	6	6%	150	16	11%
	Tafea	Private	F	26	0	0%	11	0	0%	12	2	17%
			М	34	0	0%	14	0	0%	10	0	0%